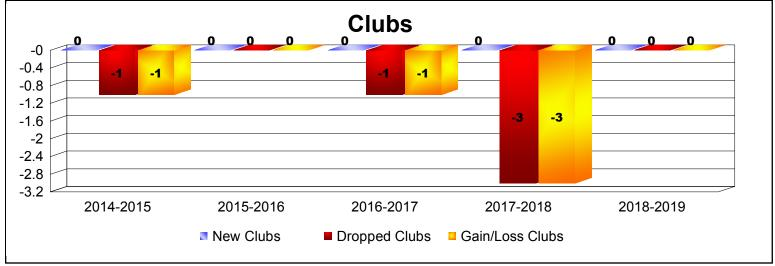
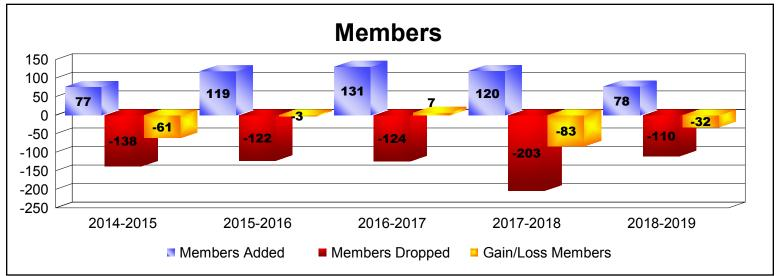
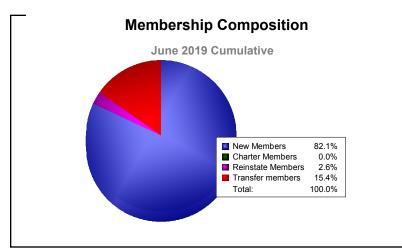
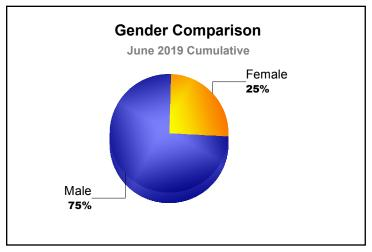
District 5 SKN As of June 2019 Cumulative

Year	New Clubs	Dropped Clubs	Gain/ Loss Clubs	New Members	Charter Members	Reinstate Members	Transfer Members	Total Member Added	Total Members Dropped	Gain/ Loss Members
2014-2015	0	-1	-1	62	1	3	11	77	-138	-61
2015-2016	0	0	0	113	0	2	4	119	-122	-3
2016-2017	0	-1	-1	119	0	3	9	131	-124	7
2017-2018	0	-3	-3	110	0	2	8	120	-203	-83
2018-2019	0	0	0	64	0	2	12	78	-110	-32
Average	0	-1	-1	94	0	2	9	105	-139	-34









MBR0065 Page 1 of 1 10/3/2019 3:09:42PM